Call 1-844-742-8471 · Visit GMDEsolutions.com

2ND QUARTER:

APRIL - JUNE

2024



Ready for A/C Service Season?

SEE PAGES 2-3







Associated Equipment Corp	1
Broadway Equipment Co	1
Car-O-Liner Co	
Challenger Lifts	
Ecotechnics	
F-yten	11

Hunter Engineering Co	14
JL Warranty	13
John Bean	
JS Products	11
Keyline USA	10
K&L Supply Co.	

Mahle	3
Matco Tools	6
MSC Industrial Supply Co. (MSC Direct)	11
ro-Cut International	9
otary Lift (Vehicle Service Group)	8
nap-on Build-A-Bay	5





ECOTECHNICS SIMPLY EFFICIENT

ECO NEXT ONE HYBRID

PROMO

\$4,/5*5*

EEAC820B R-134 Hybrid AC Machine REG. \$5,167 **ECO NEXT ONE HFO**

PROMO

\$6,128

EEAC830B R-1234YF Hybrid AC Machine REG. \$6,661

The ECO NEXT ONE is a flexible and specialized machine that provides quick and easy A/C service with fully automatic setup and guided operation for users without specific training in shops that service both HYBRID and CONVENTIONAL vehicles.

Designed with a patented cleaning procedure that is thoroughly verified and certified by ETL according to SAE Standards, the ECO NEXT ONE cleans the hoses to remove any trace of oil

that could contaminate the System and the Compressor, for convenient A/C recycling service.

Key features include:

- Workflow status light indicator
- Integrated thermal printer for service reports
- Automatic discharge of non-condensable gas purge

ECO NEXT ONE

A/C RECYCLING SERVICE STATION

MAHLE

PRICE:

RTI4608046600

GM ACX2286 R1234yf AC Service Machine - ESSENTIAL

MODEL NO. RTI4608046600

PRODUCES A GM WARRANTY CODE AND IS APPROVED R-1234YF A/C MACHINE FOR GM WARRANTY SERVICE.

The ArcticPRO® ACX2286 R1234yf Refrigerant Handling System offers the ultimate in refrigerant recycling machines. This unit delivers a unique service door that is ergonomic in its design and an intuitive, state of the art user interface providing an optimal environment for fully automatic A/C service and simple unit maintenance.

- Bright 7" capacitive touch screen and intuitive user interface
- Easy to see in any lighting condition. Machine status and maintenance item status instantly visible on screen
- Context sensitive information makes it easy for technician to perform necessary tasks with minimal training
- Status Indicator LED light indicates status visible from anywhere in the workshop
- Large flashing multi-color machine operation indicator visible for hundreds of feet away lets everyone no the AC machine is operating normally or may need attention. Eliminates having to babysit the AC machine during service
- Smart iOS and Android capable phone app allowing remote service session mirroring and Push Notifications
- Technician initiating the AC service can monitor the status and progress on the the AC service from miles away, allowing other vehicle work to be performed during an AC service
- VIN READ Integrated vehicle communication interface to read VIN
- Quickly and accurately transfer VIN from the vehicle to the machine to be able to generate the Warranty Code

MODEL NO. RTI026807070

Reg. Dealer Price: \$354

Best in Class Serviceability - New ergonomic hinged service door simplifies unit service



Dye and Oil Injector for PAG oil, **LD-2 Dual Mode Refrigerant POE** oil, and **UV** Dye **Gas Leak Detector**

MODEL NO. RTI0268063500

Reg. Dealer Price: \$286

Features two detection modes, a solid electrolyte gas sensor, and a patented UV dye detection system.



Super concentrated UV dye with increased lubricity Injector allows for precise injection amounts

CAR-O-LINER®

Contact your local GMDE Fixed Operations Consultant to take advantage of these promotional offers. See map on page 16 for contact info.

CTR9 208V Fully **Automatic Spot** Welder with 40mm. 80mm, 350mm, & 500mm C-Yoke

MODEL NO. CARNA90576 Reg. \$33,813

This welder is to be utilized with software ID WPB: 2.7.6 / MMI: 3.6.2 / GCB: 1.1.0 when repairing GM vehicles.

ALSO AVAILABLE WITH SAME PROMO:

CARNA90577 - CTR9 460V





PROMO: RECEIVE A FREE A-TONG (CAR34826) AND ADAPTER (CAR49790) **WITH PURCHASE OF A CTR9** — \$3,868 VALUE!

- Telescopic support arm is designed to ensure maximum freedom of movement
- Lightweight transformer gun made of reinforced fiberglass is designed for fast-paced activity, while at the same time reducing the strain on your body
- Ergo-grip fully-closed handle fastened at both ends enhances maneuverability and allows you to hold the gun in a relaxed way in every working position
- Automatically establishes required settings to ensure the proper weld nugget
- Advanced quality control system that monitors and adjusts the welder to guarantee the total energy input
- Using the USB port you can easily upgrade your equipment

NOTE: Additional 1.8% Surcharge will be applied to invoice.

2ND QUARTER:

APRIL - JUNE 2024



JohnBean

PROFESSIONAL AUTOMOTIVE REPAIR EQUIPMENT



COMMITMENT TO OUR CUSTOMERS

John Bean® is dedicated to developing the most innovative and reliable wheel solutions possible, a key component to Total Shop Solutions.

John Bean® is ready to face the challenges of the future with our worldwide network of sales associates, service centers, and service partners.

WE'VE GOT YOU COVERED

WHEEL **ALIGNERS**

TIRE **Changer**

V3300 ALIGNMENT SYSTEM

Model No. EEWA552BV2

VIN READER INCLUDED!

THE FAST, FLEXIBLE WAY TO REV UP YOUR ALIGNMENT REVENUE.



V2380 ALIGNMENT SYSTEM

Model No. EEWA545TBV3

VIN READER INCLUDED!

ADVANCED
TECHNOLOGY AND
INTUITIVE SOFTWARE
IN A FLEXIBLE
DESIGN TO MOVE
YOUR ALIGNMENT
BUSINESS IN A NEW
DIRECTION.

T7800 ALL-IN-ONE TIRE CHANGER

Model No. EEWH586AUB

ADVANCED SET OF TOOLS MINIMIZE DAMAGE RISK ON STANDARD, UHP, AND RUN-FLAT TIRES - REQUIRE LESS EFFORT FOR TECHNICIANS.



Log in to **GMDEsolutions.com** for promotional pricing on featured equipment!



BUILD IT WITH THE BEST

Workspaces Custom Designed to Work for You!

Snapen.

INTEGRATED STORAGE SOLUTIONS TOOL & PARTS

NEW PARTS STORAGE!

Featured Parts Storage Solutions will be on **PROMOTION** for 2nd Quarter. Request a quote today!

MODULAR DRAWERS IN SHELVING

36" Wide Shelving with Beaded Posts

The combination of metal shelving with drawers offers the perfect storage solution. You can store both small parts and bulky items in one place!

Pre-engineered units are available in either 18" or 24" depths. The closed 2000 Series shelving units feature beaded posts in the front allowing clear shelf access.

Modular drawers in shelving are easy to install using only four brackets. Suspension glide rails lock into brackets, then the drawers slide into place.

- Overall size: 36" x 85" h
- Closed shelving with beaded posts in front, angle posts in rear
- Shelves feature capacity of 500 lbs. and are adjustable on 1-1/2" centers
- Shelving uprights, back, and shelves are Dove Gray
- Modular drawers feature capacity of 400 lbs. and fully extend



Choose from Starter and Add-on units or build your own!



Modular drawers fully extend for 100% visual and physical access. Easily reposition layout kit dividers as needed.

ADJUSTABLE WORKBENCHES

Introducing the pinnacle of versatility & functionality in the world of workbenches - the Adjustable Workbench.

Engineered to adapt to your unique requirements, this workbench is designed to enhance your workspace efficiency and comfort. This durable workbench will last for years to come.

Precise Height Adjustments

Whether you're sitting or standing, this workbench adapts easily to your preferred working posture with a remarkable 12" range of height adjustment.

Customized Options

Choose from the following:

- Available in 60" or 72" widths (additional widths offered with custom quote)
- Hardwood or stainless steel worktops
- Add a drawer with keyed lock (18" W X 18" D X 6" H)
- Add up to two lower shelves (12" depth each) for additional storage space
- Additional accessories are also available (risers, stringers, back & end stops, or additional pair of legs)
- Colors: Red, Royal Blue, Black, and Dove Gray.

Dove Gray is a "quick-ship" option!





Workbench height range: 32.25" - 44.25"





Choose from hardwood or stainless steel worktops. Add a drawer and lower shelves.



CHOOSE FROM 4 STANDARD COLORS. Red, Royal Blue, Black, or Dove Gray.

For all other colors, please call the Build-A-Bay Hotline for a custom quote.
For layout designs or additional component options, contact a Build-A-Bay Representative for assistance.

Call 1-844-742-8471 and ask to speak with a Build-A-Bay representative.

*Product information is subject to change without notice. Snap-on® is a registered trademark of Snap-on Incorporated. ©2024 Snap-on Incorporated. All rights reserved.





MODEL NO. MCOGMJSC450K

Reg. \$4,653

GMDE Quick Service Tool Kit and Sapphire Blue Matco 3-Drawer Tool Cart includes all the most popular tools to complete Quick Service. The mobile, lockable cart keeps them organized and accessible, and safe when not in use.

FEATURES:

- GMDE Complete Tool Kit from Matco more than 80 of the most popular Quick Service tools.
- Heavy-Duty Service Cart stores 80+ tools (included) and is built to withstand the harshest work environments so your investment will serve you well for many years to come.
- Durable bumper system protects vehicles and other objects around the shop.
- Lid accessory has built-in pry bar/screwdriver rack for added convenience.

GMDE QUICK SERVICE TOOL KIT CONTENTS:

- Unibody Case Construction the fully-welded Center Shelf and Interior Vertical Wall tie the structure of the box together and ensure the Matco toolbox is square, sturdy and stable.
- Structural Corner Posts the 16-gauge steel posts have multiple 90° angles to increase the load-bearing capacity of the Matco toolbox.
- Double-Wall Construction each double-wall of the Matco toolbox is internally reinforced with vertical L-channels to increase the load capacity and rigidity of the box to ensure it never cracks or distorts over time.
- Drawer Construction the drawers and slides are fully-integrated into the toolbox case design. An added channel support and over 20 bends in the steel of each drawer make each strong, durable and rigid.

Description

Pen Light

Upgraded side handle for easy maneuvering.

Model No.

MCO65060

MCOSBM176TA

MCOSG375MLC

MCOSMCM152K

MCOSSPC05CA

MCOSX7010M

MCOTRC250K

Item

1

21

22

23

24

25

26

- For added protection, Service Cart, Lid Accessory and Drawer Accessories come with a nice top mat.
- Four (4) 6" x 2" casters, two swivel and two fixed, and Matco's high security locking system.

Quantity





2 MCOA101A Tire Inflater

3/8" Socket Set (Metric)

5 Piece Screwdriver Set

Magnetic Parts Tray Torque Wrench

Safe Grip Microflex Gloves (Case)

15 Piece Metric Combo Wrench Set

3	MCOA201	1	Air Blower Gun		
4	MCOAFR88	1	1/4" Drive 88 Tooth 8" Ratchet Handle	CART SPECIFICATIONS:	
5	MCOBFR88	1	3/8" Drive 88 Tooth Ratchet Handle		140 lba Day Dair Cida
6	MCOBG842	1	Brake Lining Thickness Gauge	 Roller Bearing Slide Load Capacity 	140 lbs. Per Pair Side
7	MCOCDP17M6A	1	1/2" 6 point Deepwell Impact Socket 17mm		(280 Per Drawer)
8	MCOCDP19M6A	1	1/2" 6 point Deepwell Impact Socket 19mm	Caster Size	
9	MCOCDP21M6A	1	1/2" 6 point Deepwell Impact Socket 21mm	Caster Load Capacity	600 lbs
10	MCOCDP22M6A	1	1/2" 6 point Deepwell Impact Socket 22mm	Dimensions	42.5"H x 34.5"W x 22" D
11	MCOMST5911A	1	Drain Plug Pro	 Total Storage Capacity 	600 lbs.
12	MCOMT2779	1	Impact Wrench 1/2"	 Lockable Capacity 	8,858 cubic inches
13	MCOMTTDG	1	Tire Depth Gauge	 Estimated Cart Only Weight 	300 lbs. empty
14	MCOOF572	1	No Slip Oil Filter Wrench 2 7/8" to 3 1/4"	Complete Tool Kit Weight	, -
15	MCOOF573	1	No Slip Oil Filter Wrench 3 7/16" to 3 3/4"	Color	
16	MCOOF574	1	No Slip Oil Filter Wrench 4" to 4 3/8"		5 2.00
17	MCOPF16	1	Funnel	ALSO AVAILABLE:	
18	MCOSABP12TXTA	1	TORX Bit Socket Set (12 pieces)	ALJU AVAILABLE:	Express Serv
19	MCOSAM146TB	1	1/4" drive Socket Set (Metric) 6pt	GMDE Quick	Blue Cart
20	MCOSB2810S	1	Safety Goggles	Service Tool Kit	
21	MCOSBM176TA	1	3/8" Socket Set (Metric)	Selvice lool kit	with three drawers

(press Service ue Cart

with three drawers and lockable lid

MODEL NO. MCOJSC453DDB

Reg. \$1,528

(GMQKSVCTOOLS-2)

MCOGMQKSVCTL

MODEL NO.

Reg. \$3,126

APRIL - JUNE 2024

K1700 Power Train / Battery Split Hydraulic Lift Table

MODEL NO. KLS6227500

K1700 Power Train / Battery Split Hydraulic Table Lift features a sliding split tabletop with jig style mounting holes for various types of mounting adapters. This design allows for separation of engine / transmission assemblies. The jig style mounting and tilting alignment is also used for removal of sub frames, rear differentials, suspension systems, fuel tanks and hybrid / EV battery systems.

- Fast / smooth action
- Caster wheels for easy maneuverability
- Powered by a 110v hydraulic pump that rests nicely inside the frame
- Heavy-duty dual scissor lift has a lifting capacity of 1,700 lbs., and is controlled by a magnetic based remote control
- Includes proprietary features like built in automatic safety locks and dual 110V outlets



Specifications

- Maximum Height: 70"
- Minimum Height: 21"
- Slide Table Length: 50 58"
- Table Width: 31"
- Weight Capacity: 1,700 lbs.







NEW! OPTIONAL ACCESSORY:

KLS6277521- Power train adjustable mounting adapters **Reg. \$919**

Dominator Low Profile Extended Auto Floor Jack

MODEL NO. KLS359775

This revolutionary floor jack was especially designed for vehicles with special front center lifting point behind the engine and vehicles where the lift point is inline with front axle, which requires an extra long and low floor jack. The ultra low-profile design (2.75" lifting pad to ground) allows the dominator jack to also take on vehicles with low ground clearance.

- Low profile design with the lifting pad to the ground at 2.75"
- Extended design for long reach at 47" in length
- · Wide stance and low center of gravity provides optimum stability under load stress
- Universal joint release mechanism provides precision control of load descent in any handle position
- An exclusive designed breather plug eliminates air in the hydraulic system, optimizing jack performance



Specifications:

- Capacity: 1.5 Ton
- Min Height: 2.5"
- Max Height: 16.5"
- Length: 47"
- Front Wheel Base: 10.75"
- Rear Wheel Base: 17"







For assistance with lift selection, contact your local GMDE Fixed Operations
Consultant. See page 16 for contact info.



MODEL NO. ROTSPOA10AV

Reg. Dealer Price: \$7,311

THE ONE LIFT TO SERVICE THEM ALL.

- Ultimate lifting versatility with the shortest arm retraction and largest pickup range of any two-post lift.
- Easy spotting & positioning, lowest adapter height in the industry.
- Patent-Pending All Vehicle Arms.

ROTSPOA10AVEH2 ROTSPOA10SWAV with 2 ft. Extended Height with Shockwave

ROTSPOA10SWAVEH2 with Shockwave, 2 ft. Ext. Height

Reg. \$8,194 Reg. \$10,010

NEW

PROMO PRICE:

PROMO: \$7,948 PROMO: \$9,710

Reg. \$10,889 **PROMO:** \$10,563



12,000 lb. 2-Post Symmetric Lift with Truck Adapters OPTIMAL FOR SHOPS THAT HAVE LARGER BAYS AND WORK ON TALLER, HEAVIER VEHICLES

MODEL NO. ROTSPO12TA

Reg. Dealer Price: \$10,403

PROMO PRICE:

\$10,091 ROTSP012TA

- Single-piece "Double S" columns mean rigidity and strength
- Standard front & rear three-stage arms
- Available in alternate height configurations to fit your shop's needs
- ALI Gold Certified
- Includes adapter height extensions

EXTENDED HEIGHT VERSIONS ALSO AVAILABLE ON PROMOTION!

Login to GMDEsolutions.com or contact your local GMDE Fixed Ops Consultant for entire offering.



12K 2-Post Symmetric Lift with 3-Stage Arms - Wide Setting RECOMMENDED FOR GMC HUMMER

MODEL NO. ROTSPO12-WIDE

Reg. Dealer Price: \$11,657

Wide version lift is preferred due to more door clearance

- Three-stage arms for greater reach/retraction
- Original "Double S" column design, minimizes bearing wear
- Nationwide support
- ALI Gold Certified



\$11,307 ROTSP012-WIDE

EXTENDED HEIGHT VERSION ALSO AVAILABLE ON PROMOTION!

Login to GMDEsolutions.com or contact your local GMDE Fixed Ops Consultant for entire offering.





OPTIONAL ADAPTERS FOR LIFTING GMC HUMMER OR OTHER VEHICLES VIA PINCH WELDS:

ROTFJ6225

Rubber Adapters for SP012 Lifts with 3-Stage Arms

Reg. Dealer Price: \$530

Additional 8.25% Shipping & Handling Fee will be applied to invoice.

DEDICATED TO YOUR SUCCESS

WIDE INGROUND LIFT

The EW1020 10K hydraulic inground lift provides an extra-wide drive-through clearance for servicing wide-bodied and electric vehicles. Its design allows for battery-lowering out of electric vehicles and comes standard with True 3-Stage arms and double-telescoping screw pads.

FEATURES

- · No bolster to drive over
- 3-Stage front and rear arms and double-telescoping screw pads
- The extra width provides technicians enough clearance to remove/ install battery and battery packs easily

Model Number	Capacity	ALI Certified	Reg. Dealer Price	PROMO:
CLFEW1020	10,000 lbs	~	\$16,262	\$15,775
CLFEW1220	12,000 lbs	~	\$19,910	\$19,312



Additional 10% Shipping & Handling Fee will be applied to invoice. For EW1020 and EW1220 Wide Inground Lifts additional Shipping & Handling Fee is 13%.

12K HEAVY DUTY ADJUSTABLE WIDE TWO POST LIFT

Our 12,000 lbs. capacity CL12A 2-Post lift can accommodate a wide range of standard cars, trucks, vans, and SUV's within the same service bay with +6" & 12" width adjustment and optional +1' & +2' height extensions. Standard features also include 3-stage front and rear arms.

FEATURES

- +6" & +1' width adjustment and 6" height adjustment
- · Premium telescoping screw pads adjust to multiple heights, minimizing the need for additional adapters
- Adjustable column height accommodates higher profile vehicles and provides maximum headroom to work underneath vehicles
- Premium powder coat finish provides long-lasting durability
- · Standard dual-integrated rubber door guards help protect the vehicle panels from inadvertent damage
- Available with optional 1' (CLFCL12A-1) and 2' (CLFCL12A-2) height extensions
- Optional dual pendant and quick cycle features available to improve speed and spotting for technicians

Model Number	Capacity	ALI Certified	Reg. Dealer Price	PROMO:
CLFCL12A	12,000 lbs	✓	\$9,486	\$9,201

ENTIRE CL12A LIFT SERIES ON PROMOTION FOR 2ND QUARTER!

Login to GMDEsolutions.com or contact your local GMDE Fixed Ops Consultant for entire offering

PRO-CUT
BRAKE SOLUTIONS

We also offer a no obligation. FREE ON SITE DEMO. Save us your toughest brake job and we will do it for FREE!

X15 Package with **6 Adapters**

GM Preferred Configuration MODEL NO. PCIX15-6ADP

EVERYDAY LOW PRICE:

PCIX15-6ADP

The X15's computer system provides disc tracking, maintenance alerts, and variable speed control. It is driven by a 48v DC motor

- Expect smooth operation, tighter run-out tolerances, and superior surface finishes.

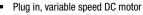












- Performance Plus Cutting head
- New PFM 2.0 Electronics
- Patented one touch Lateral Run Out (LRO) compensation
- Cross Platform Compatible Computer & wiring harness
- 6 LED On-Board Work Light
- 4 Wheel, 4 Axis, Adjustable Trolley

By matching rotors, not only do you increase your profits, you also prevent rotors from needlessly ending up in a landfill.

B17 Super Bench Combo Lathe

MODEL NO. PCIPCB17PKG

The B17 is equipped with DC power and our new command module tracks lathe usage and gives maintenance alerts when needed.

EVERYDAY LOW PRICE:



- Resurfaces brake drums and discs to exceed OEM specs for surface finish in on pass
- P2 All-In-One Cutting Head Pivot between drum and disc operations in seconds
- No tools to setup Levers, buttons, and knobs all operated by hand means no searching for tools



- Mobile Tool Cabinet stores all accessories and allows for easy cleanup of the work area
- Electronic control with full servo control of feed & speed, there are no belts to change
- Quiet DC motor which provides smooth operation across a wide range of discs and drums.

Page 9



Gymkana High Security and Edge Cut Key Machine

*5,518
KYLGYMKANA



MODEL NO. KYLGYMKANA Reg. Dealer Price: \$5,897

SUPER EASY TO USE! CREATE KEYS BY CODE, COPY OR BY SPECIFIC DEPTHS

Gymkana is an electronic key cutting machine that permits the user to cut newer high security and double-sided edge cut keys with precision and speed.

- · Compact automotive key machine
- · Z axis allows for new self aligning universal U clamp
- 1 jaw, 1 cutter, 1 tracer for majority of key types
- Faster software loading with intuitive screen prompts
- Complete Automotive Database contained in the rugged console – all vehicle makes
- Password protection available for multiple users
- User friendly with added safety features
- US based manufacturer tech support team
- 2 year warranty







PRO-SOURCE Key Machine

MODEL NO. CURMSCKM Reg. Dealer Price: \$7,242







ELECTRONIC KEY CUTTING MACHINE FOR AUTOMOTIVE HIGH SECURITY AND DOUBLE-SIDED EDGE CUT KEYS.

Includes: PRO-SOURCE Key Machine, PRO-SOURCE Cutter and PRO-SOURCE Tracer

- · Easy to use vehicle search menu
- Universal clamp is self-aligning and supports most key types
- Single cutter and tracer for most key types
- Stand-alone configuration, no separate tablet or computer required
- Software updates via internet or USB memory stick
- Cutter shield protects the user during the cut process





The lightest EN388 cut level 3 (ANSI A2) on the market is finally here! Our new AX360 Seamless Knit Cut 3 Lite Work

Glove is the ultimate light weight solution for heavy duty cut

protection. Our new temperature controlled HPPE chassis

combines lightweight durability with sturdy cut resistance, and a textured nitrile finish for extreme grip. Beat the heat

Offers the ultimate in cut protection, extreme dexterity, cooling HPPE material, a foam nitrile grip, and TPR back of hand protection! Featuring heavy-duty flexible impact knuckle protection and a semi-porous palm to channel liquids.

BSAX360 IMPACT CUT 3 GLOVE

 ORDER #
 DESCRIPTION

 JSPBSIM06008
 1 Pair, SM

 JSPBSIM06009
 1 Pair, MD

 JSPBSIM06010
 1 Pair, LG

 JSPBSIM06011
 1 Pair, XL



Reg. Dealer Price: \$17 / ea. PROMO: \$12 / EA.





Wireless ChassisEAR

MODEL NO. JSP61082

Reg. \$295 Noises can be transmitted up to 50-feet from the transmitter to the receiver allowing use on small and large vehicles

- Monitor sounds with the built-in speaker or via headphones through the 3.5mm jack
- · LED lights indicate signal strength of the active channel
- Illuminated buttons indicate the active channels and can be changed or muted with a quick push



JSPAXLTC303008

JSPAXLTC303009

JSPAXLTC303010

JSPAXLTC303011

JSPAXLTC303012

Convex Mirror - 18" MODEL NO. JSPN18

DESCRIPTION

1 Pair. SM

1 Pair, MD

1 Pair. L

1 Pair. XL

1 Pair, XXL

PRICE

\$12

\$12

\$11

\$11

\$12

Reg. \$75

with world class protection.

MFG MODEL #

AXLTC3-03-008

AXLTC3-03-009

AXLTC3-03-010

AXLTC3-03-011

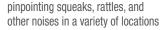
AXLTC3-03-012

AX360 SEAMLESS KNIT

CUT 3 LITE WORK GLOVE

- Increases productivity need only one technician to check head lights / rear lights
- Poly glass provides a better reflection and is not affected by the sun
- Includes standard mounting hardware





Specifically designed for use

2ND QUARTER:

APRIL - JUNE 2024

BASSOCIATED

Reflash Power Supply & Heavy Duty Charger

2 Year Extended Warranty

MODEL NO. EQPESS6100 Reg. Dealer Price: \$1,461

- Up to 90 Amps of re-flash power with adjustable voltage to accommodate any special voltage requirement that many OEs are using today
- Up to 90 Amps as a charger and safe for Conventional Sealed Lead Acid, AGM, EFB,
- battery manufacturer charging voltages
- or electronics in show rooms/events. Can even operate without a battery in the vehicle.



with 15 Amp Memory Saver Port 2 Year Bumper to Bumper Warranty, 3 Year Limited

MODEL NO. EQPIBC6008MS Reg. Dealer Price: \$1.113

- Designed for use with 12 Volt Standard Flooded. AGM, Gel, EFB, Lithium and Deep Cycle batteries
- 12 Volt 60 Amp 270 Amp Boost wheel charger
- · Adjustable charging voltage and amperage
- 70 Amp adjustable voltage re-flash power mode
- Designed to vehicle manufacturer and battery manufacturer requirements
- 20 Amp memory saver port and OBDII cable
- · Polarity indicated and polarity protected with audible alarm



MADE IN THE USA

PROMO PRICE:

EQPIBC6008MS

Lithium-Ion, and Gel-Cell batteries · Adjustable charging voltage to accommodate to

- Show Room Mode to power up vehicle dash
- **Battery Charger/Analyzer**

70/65/30 Amp/205 Amp Boost 2 Year Bumper to Bumper Warranty, 5 Year Limited

MODEL NO. EQP6021AGM Reg. Dealer Price: \$725



PROMO PRICE:

MADE IN THE USA

PROMO PRICE:

EQP6021AGM



- Safe for AGM, EFB, and conventional batteries
- Built in 135 Amp Load Tester
- Safe in any weather operation



BC512 Battery Charger/Maintainer

MODEL NO. XTQEZ0179B Reg. Dealer Price: \$1,118 PROMO: \$1,030

Automatic 12V/50A charger/maintainer and quick diagnostic for 12V lead, AGM, EFB, Li-Ion batteries.† Uses include pre-delivery inspection, showroom, used car inspection, and power supply for ECU reloading of battery exchange. Includes: BC512 Charger and Quick Start, 5M Power Cord to IEC C13, Cable for update / Connection to a diagnostic tool, and Charge Cable 2M with ergonomic clamps.

BC1012 Packages Also Available!



GM DS One with Docking Station & Printer

MODEL NO. XTQEXDS-001GDP*

Reg. Dealer Price: \$1,313 PROMO: \$1,125

The E-XTEQ DS One is the customized handheld solution for the OEM to diagnose 12V and 24V lead batteries and vehicle electrical systems.†

POPULATES THE BATTERY TEST DATA IN THE MULTI-POINT VEHICLE INSPECTION (MPVI) REPORT FOR GM SERVICE WORKBENCH USERS.

Take Advantage of These Multiple Quantity & Bundle Package Promotions!

XTQEZ0179BX2	(QTY 2) BC512	REG. \$2,236	PROMO: \$2,000	<i>SAVE \$236</i>
XTQEZ0179BX3	(QTY 3) BC512	REG. \$3,353	PROMO: \$2,912	SAVE \$441
XTQEXBC1012-001-GX2	(QTY 2) BC1012	REG. \$2,759	PROMO: \$2,414	SAVE \$345
XTQBC1012-512-DS1DPG	(1) BC1012, (1) BC512 & (1) DS ONE DOCKING & PRINTER	REG. \$3,765	PROMO: \$3,471	SAVE \$294
XTQEXBC1012-DS1DP-G	(1) BC1012 & (1) DS ONE DOCKING & PRINTER	REG. \$2,647	PROMO: \$2,412	SAVE \$235
XTQEXDS-001GDPX2 *	(QTY 2) DS ONE W/DOCKING & PRINTER	REG. \$2,625	PROM0: \$2,188	SAVE \$437
XTQEXDS-001GDPX3 *	(QTY 3) DS ONE W/DOCKING & PRINTER	REG. \$3,938	PROMO: \$3,188	SAVE \$750



*DS One Testers are eligible for 100% GM Parts iMR Service Lane Technology Fund reimbursement. Claims must be submitted via www.gmlam.com. Reimbursement to come through your GM Parts Open Account. Only the package part numbers with * are eligible.

† Diagnostic results not accepted as support for warranty battery replacement. DCBS Trolley results showing Warranty Code is the only acceptable equipment to support warranty battery replacement.

jlwwarranty

WARRANTY SOLUTIONS



CLAIMS **PROCESSING**

Trust ilwarranty's experienced team to administer your warranty transactions. Our claims processing service strengthens your warranty operations from the assignment of accurate labor codes to alerting you of policy concerns. We work closely with your service personnel to get claims submitted and paid accurately, according to GM Service Policies & Procedures.



NEWSLETTER + ONLINE TRAINING

The most extensive package of GM warranty information, training, and support. The Warranty Administration Program takes important warranty information, combines it with our warranty claims processing experience and summarizes it into easy-to-understand, newsletters, training videos, interactive forums, publications, quick look-up tools, and so much more!



TRAINING SEMINARS + WEBINARS

We host one-day in-person training seminars in cities across the US as well as virtual webinars to get your team up to speed. Attendees will gain tips that will expedite claim payment and reduce rejects! An excellent environment for attendees to network with other warranty professionals from around the nation and learn from the best in the industry.



JOB CARD **STAMPS**

Our stamps bring attention to the important details for many different warranty transactions. These easy to use, time saving stamps have been designed to promote compliance by always providing the required key elements.

Stamp Examples include: Concern Not Duplicated, Authorization, Added Operation, Courtesy Transportation, Major Assembly Replacement, and more.



FIND MORE OF WHAT YOU NEED!

SCAN THE QR CODE OR VISIT GMDEWARRANTY.COM



Call 844-742-8471 · Log in to GMDEsolutions.com

Ask about your 2nd Quarter Promotional Offers!

SERVICE FACILITY

RENOVATIONS AND NEW BUILDS

gm dealer equipment

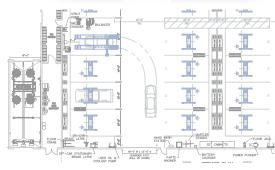
MAXIMIZE WORK FLOW **INCREASE** TECHNICIAN PRODUCTIVITY

We do it with our proven 5-step process.

We begin with a consultation, where we help define your needs and goals. Then we create a custom design, using your information to craft an achievable solution. After presenting a detailed proposal, we manage all delivery and installation of your new equipment and then follow up with ongoing support to ensure you have a successful and profitable operation.

Let us walk you through the process.





STEP 1



Consultation

STEP 2



Design and Layout

STEP 3



Project Proposal

STEP 4



Installation

STEP 5



Service and Support



P.O. Box 1450 Kenosha, WI 53141 Presorted Standard U.S. Postage PAID Permit # XXXX

2ND QUARTER:

APRIL - JUNE 2024

It's never too early to bring in the facility experts!



Contact your local GMDE Fixed Operations Consultant for assistance with upcoming projects, financing, or capital equipment purchases today!



Joe Weis Cell: 720-394-8412 joseph.j.weis@snapon.com AK, CO, ID, MT, NV, OR, UT, WA, WY



Dean Karis Cell: 972-904-9450 dean.karis@snapon.com LA, OK, TX



Robert Soto Cell: 281-758-5163 robert.soto@snapon.com CT, ME, MA, NH, NJ, NY, RI, VT



Nick Minchokovich Cell: 562-412-8279 nick.minchokovich@snapon.com AZ, CA, HI, NM



Mike Cross Cell: 262-358-2495 michael.cross@snapon.com IL, IN, WI



Jared Miller Cell: 740-581-9668 jared.miller@snapon.com DE, MD, PA, VA, WV



Doug Lien Cell: 763-218-6179 douglas.lien@snapon.com AR, IA, KS, MN, MO, NE, ND, SD



Jake Kisor Cell: 740-442-3559 john.d.kisor@snapon.com AL, KY, MI, MS, OH, TN



Stan Mikol Cell: 404-520-8608 stan.mikol@snapon.com FL, GA, NC, SC